





GMC STL-064 PRODUCT SPECIFICATIONS:

• Standard Material: Aluminum (External Louver) and Galvanized Steel Sheet or Stainless Steel (Sand Trap Unit).

- High resistance to corrosion.
- Keeps the particles from exterior area out of the ducting system, such as sand, dust and snow.
- Manufactured partially and assembled at working location.
- Mounted with 4 mm screws with appropriate quantity.
- On request, wire screen can be added on backside for keeping birds and insects out.
- Electrostatic powder coating(oven-drying) with the colour from RAL catalogue.



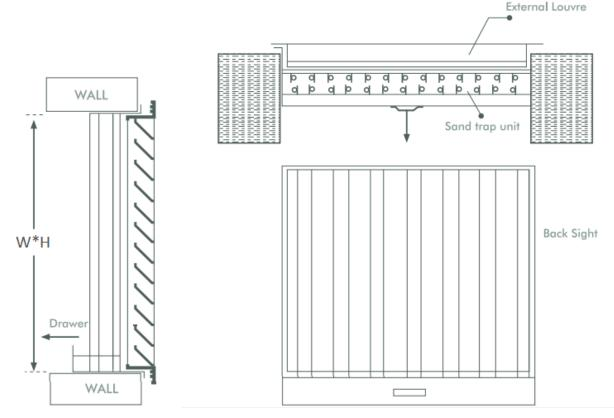


HVAC Systems and Equipments Co. 4640 Hedgcoxe Road 227 Plano, TX 75024 – US www.gmcair.com



SAND TRAP LOUVERS

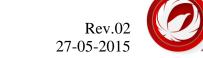
TECHNICAL DETAILS



STANDARD DIMENSIONS

W (mm)	H (mm)	
525	525	
625	625	
725	725	W Horizontal operating size
825	825	
925	925	
1025	1025	
1225	1225	H Vertical operating size
1425		
1625		
1825		
2025		



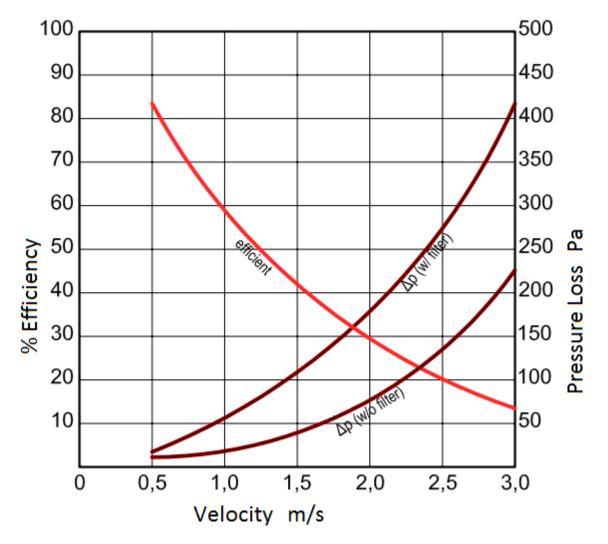


STL-064 EFFECTIVE AREA TABLE (m²)

SAND TRAP LOUVERS

H/B	300	400	500	600	700	800	900	1000	1100	1200	1300	1400	1500	1600	1800	2000
300	0,052	0,065	0,078	0,092	0,105	0,118	0,131	0,144	0,157	0,170	0,183	0,196	0,209	0,222	0,248	0,275
400	0,065	0,082	0,098	0,114	0,131	0,147	0,163	0,180	0,196	0,212	0,229	0,245	0,261	0,278	0,310	0,343
500	0,078	0,098	0,118	0,137	0,157	0,176	0,196	0,216	0,235	0,255	0,275	0,294	0,314	0,333	0,373	0,412
600	0,092	0,114	0,137	0,160	0,183	0,206	0,229	0,252	0,275	0,297	0,320	0,343	0,366	0,389	0,435	0,480
700	0,105	0,131	0,157	0,183	0,209	0,235	0,261	0,288	0,314	0,340	0,366	0,392	0,418	0,444	0,497	0,549
800	0,118	0,147	0,176	0,206	0,235	0,265	0,294	0,324	0,353	0,382	0,412	0,441	0,471	0,500	0,559	0,618
900	0,131	0,163	0,196	0,229	0,261	0,294	0,327	0,359	0,392	0,425	0,458	0,490	0,523	0,556	0,621	0,686
1000	0,144	0,180	0,216	0,252	0,288	0,324	0,359	0,395	0,431	0,467	0,503	0,539	0,575	0,611	0,683	0,755
1100	0,157	0,196	0,235	0,275	0,314	0,353	0,392	0,431	0,471	0,510	0,549	0,588	0,627	0,667	0,745	0,824
1200	0,170	0,212	0,255	0,297	0,340	0,382	0,425	0,467	0,510	0,552	0,595	0,637	0,680	0,722	0,807	0,892
1400	0,196	0,245	0,294	0,343	0,392	0,441	0,490	0,539	0,588	0,637	0,686	0,735	0,784	0,833	0,931	1,029
1500	0,209	0,261	0,314	0,366	0,418	0,471	0,523	0,575	0,627	0,680	0,732	0,784	0,837	0,889	0,993	1,098

DATA DIAGRAMS



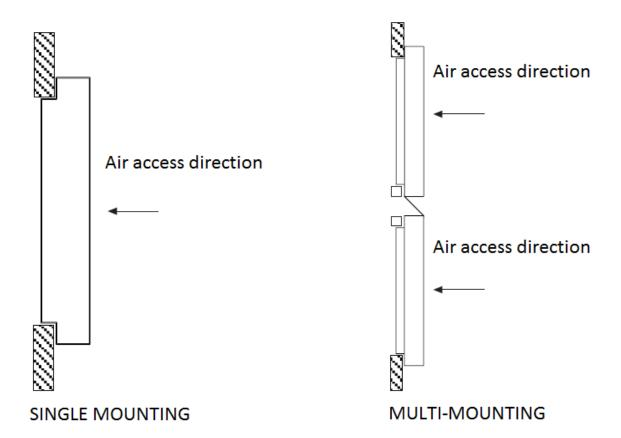


HVAC Systems and Equipments Co. 4640 Hedgcoxe Road 227 Plano, TX 75024 – US www.gmcair.com 🗢





MOUNTING DETAILS



ORDER PARAMETERS

STL-064	G	F220	00	EX	CM	N 300X300	
	ļ					N:	Neck Size
G: Galvanised							
A: Aluminum							
S: Stainless Steel					00: No Mounting		
F220: Frame=22 mm		SM: Screw Mounting					
F325: Frame=32,5 mm							
						00: N	lo coating
00: No Wire Screen	EX: Eloxal Coating						
01: Wire Screen Added	OD: Oven Drying Coating						



HVAC Systems and Equipments Co. 4640 Hedgcoxe Road 227 Plano, TX 75024 – US www.gmcair.com